
# The Ultimate Guide to Decorative Braids for Milanese Lace: Exquisite Embellishments Steeped in Tradition

When it comes to the world of lace-making, Milanese lace has always been considered one of the most elegant and refined styles. Originating in Milan, Italy, this intricate lace-making technique has captivated artists and enthusiasts for centuries.

One of the distinguishing features of Milanese lace lies in its decorative braids. These braids, also known as gimp, serve as beautiful embellishments that enhance the overall appearance of the lace. In this comprehensive guide, we will delve into the world of decorative braids for Milanese lace, exploring their history, designs, and techniques.

#### **A Brief History of Milanese Lace**

Milanese lace traces its roots back to the 16th century, during the Renaissance period. It was during this time that Milan became a hub for lace-making, attracting skilled artisans and nobility who appreciated the luxurious fabric.



#### **Decorative Braids for Milanese Lace**

by Claudia Botterweg(Kindle Edition)

 $\uparrow \uparrow \uparrow \uparrow \uparrow \uparrow \uparrow \uparrow \uparrow \downarrow 5$  out of 5

Language : English
File size : 111549 KB
Text-to-Speech : Enabled
Screen Reader : Supported
Enhanced typesetting : Enabled
Print length : 146 pages
Lending : Enabled



The intricate beauty of Milanese lace lies in its delicate patterns, geometric designs, and the use of decorative braids. Originally, these braids were made with precious metals like gold and silver, further highlighting the opulence of the lace. Over time, the braids began to incorporate other materials such as silk and metallic threads, allowing for more intricate and diverse designs.

#### **Types of Decorative Braids**

Decorative braids come in a wide variety of styles, each adding its own unique touch to Milanese lace. Here are some of the most popular types of decorative braids used:

#### 1. Cordonnet Braids

Cordonnet braids are characterized by their fine and delicate appearance. They are often used to outline the edges of the lace or create small motifs within the design. Made with one or more threads, these braids can be flat or raised, adding depth and texture to the lace.

#### 2. Paired Braids

Paired braids consist of two parallel threads interlaced in a specific pattern. They are commonly used to create intricate floral motifs or add decorative borders to the lace. Paired braids can be made with a single color or multiple colors, allowing for endless design possibilities.

#### 3. Rococo Braids

Rococo braids are known for their elaborate and ornate designs. They often feature intricate scrollwork, curves, and spirals. Rococo braids add a sense of

grandeur and opulence to Milanese lace, making them ideal for special occasions or high-end garments.

#### 4. Guipure Braids

Guipure braids are characterized by their dense and textured appearance. They are created using various techniques like weaving, twisting, and knotting. Guipure braids can be used to create striking motifs or fill larger spaces within the lace pattern, adding richness and complexity to the design.

#### **Techniques for Creating Decorative Braids**

Creating decorative braids for Milanese lace requires a high level of skill and precision. Here are some of the techniques commonly used:

#### 1. Bobbin Lace

Bobbin lace is a traditional technique where threads are wound around bobbins, creating a framework for the lace. The threads are then interlaced and manipulated to form the desired braid pattern. Bobbin lace allows for intricate designs and is often used for creating cordonnet and paired braids.

#### 2. Needle Lace

Needle lace is another technique used in Milanese lace-making. It involves using a needle and thread to create the braid design directly on the lace. Needle lace allows for more intricate and detailed designs, making it suitable for creating rococo and guipure braids.

#### 3. Combination of Techniques

Many Milanese lace artisans combine both bobbin lace and needle lace techniques to create decorative braids with a variety of textures and patterns. This combination allows for more versatility and creativity in design.

#### **Applying Decorative Braids to Milanese Lace**

Once the decorative braids have been created, they are carefully applied to the lace pattern. This process requires great attention to detail and precision, as any mistakes can affect the overall appearance of the lace.

Using fine needles and silk threads, the decorative braids are carefully stitched onto the lace, following the predetermined design. This delicate process requires steady hands and a keen eye for detail. The braids are secured in place, ensuring they stay in position and enhance the lace's visual appeal.


#### **Modern-Day Application**

Although Milanese lace has its origins in the Renaissance period, it continues to be a popular choice for modern-day fashion. Milanese lace is often used in haute couture garments, wedding gowns, and high-end accessories.

Contemporary lace artisans and designers are constantly pushing the boundaries of traditional Milanese lace, incorporating modern elements and innovative techniques. Decorative braids play a crucial role in this evolution, adding a touch of uniqueness and individuality to the lace creations.

Decorative braids are an essential component of Milanese lace, elevating its beauty and intricacy. Whether created using bobbin lace or needle lace techniques, these braids bring life and dimension to the lace, making it a truly remarkable art form.

As you delve into the world of Milanese lace-making, take inspiration from the decorative braids that have stood the test of time. Explore the different styles and techniques, and let your creativity soar as you incorporate these exquisite embellishments into your own lace creations.



#### **Decorative Braids for Milanese Lace**

by Claudia Botterweg(Kindle Edition)

 $\uparrow \uparrow \uparrow \uparrow \uparrow \uparrow \uparrow \downarrow 5$  out of 5


Lending

Language : English
File size : 111549 KB
Text-to-Speech : Enabled
Screen Reader : Supported
Enhanced typesetting : Enabled
Print length : 146 pages




: Enabled

The two books of Milanese Braids, 'Milanese Lace: An ' and 'New Braids and Designs in Milanese Lace', both by Read and Kincaid (1988; 1994), have long been out of print. To make the braids available to a new audience, we reproduce them here, together with about forty new braids that were not included in earlier books. The braids are drawn from both Milanese and other continental braid-type laces. This is intended to be a reference book and it is hoped that it will stimulate creativity and encourage lace makers to develop new designs for modern use.



## Unmasking the Enigma: A Colliding World of Bartleby and Benito Cereno in Dover Thrift Editions

When it comes to classic literary works, Dover Thrift Editions has established itself as a reliable source for readers across the world. Two of its acclaimed publications,...




### **Critical Digital Pedagogy Collection: Revolutionizing Education in the Digital Age**

In today's rapidly evolving digital landscape, education has been greatly impacted by the emergence of new technologies and pedagogical approaches. Critical Digital...




### The Diary Of Cruise Ship Speaker: An Unforgettable Adventure On The High Seas

Embark on an incredible journey filled with captivating stories, aweinspiring destinations, and unforgettable adventures. Welcome to the diary of a cruise ship...



### **Best Rail Trails Illinois: Discover the Perfect Trails for Outdoor Adventures**

If you're an outdoor enthusiast looking for a thrilling adventure in Illinois, look no further than the state's incredible rail trails. These former rail lines, converted...



### Child Exploitation: A Historical Overview And Present Situation

Child exploitation is a grave issue that has plagued societies throughout history. The abuse, mistreatment, and exploitation of children in various forms...



### The Untold Story Of The 1909 Expedition To Find The Legendary Ark Of The

Deep within the realms of legends and mythology lies the mysterious Ark of the Covenant. Legends say that it holds immense power and is said to be a divine testament of an...



### Through The Looking Glass - A Wonderland Adventure

Lewis Carroll, the pen name of Charles Lutwidge Dodgson, took us on an unforgettable journey down the rabbit hole with his iconic novel...



### Advances In Food Producing Systems For Arid And Semiarid Lands

In the face of global warming and the increasing scarcity of water resources, food production in arid and semiarid lands has become a significant challenge. However, numerous...